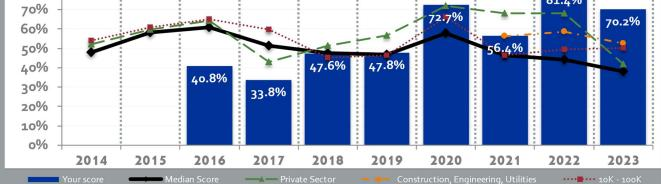


Thank you for participating in the 2023 Workplace Pride Global Benchmark.

Below are the results of your submission. Your Relationship Manager can help you to interpret your results so that improvements can be made in the current year, and still be considered for the 2024 Global Benchmark.







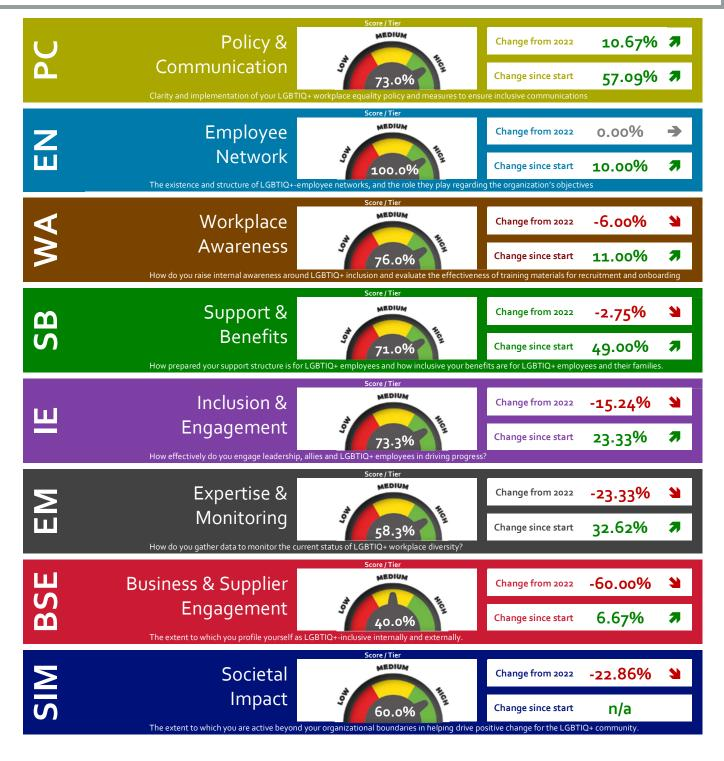
影





Section Results

This section shows your scores in the individual areas of focus of the Global Benchmark. The meter indicates how you compare to other participants per section and how your score in this section has changed over previous Global Benchmark submissions.



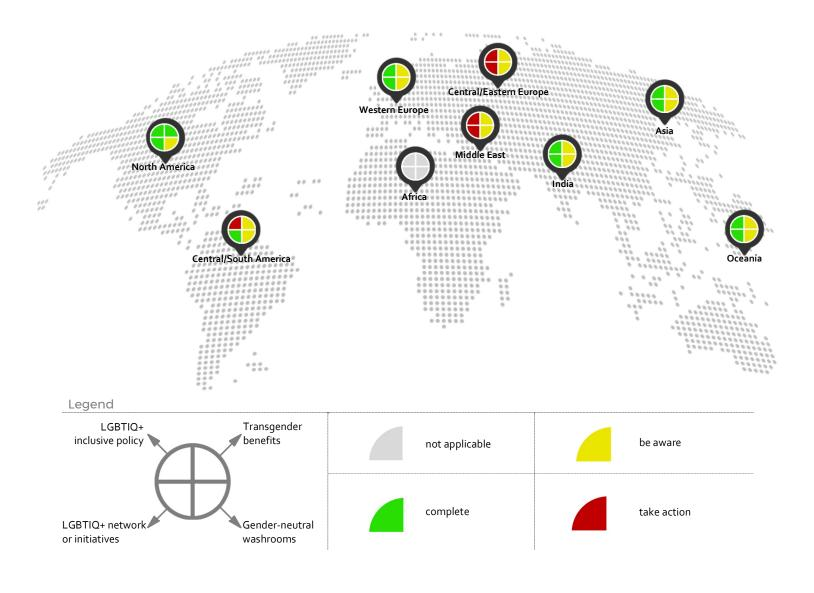
3



LGBTIQ+ Regional landscape

影

This chart visualizes the world regions where you have employees and indicates how far along you are in implementing LGBTIQ+ inclusion measures in each region.





Scoring Summary

A summary of additional information provided and information about the scoring process for your submission.

Scoring of the Global Benchmark takes place in a series of steps, all of which impact the final score	
awarded.	

1. Submission	Points are totaled for all options you checked on the submitted survey.
2. Evidence	The evidence submitted is evaluated in support of your survey. The corresponding points are deducted when evidence is missing or insufficient to support the given item. If the evidence provided supports additional items not checked, points are increased accordingly.
3. Regional	Points are deducted for each region where you have employees. But 2022 did not have an enforced LGBTIQ+ inclusive policy, and where you did not have an active LGBTIQ+ employee network or did not run any LGBTIQ+ initiatives.
4. Bonus (new in 2023)	Points were awarded for significant and concrete actions taken in 2022 to support your LGBTIQ+ employees in locations where laws and culture discriminate against LGBTIQ+ people.

š

Here is a summary of the scoring for your 2023 Global Benchmark submission.

More information about evidence adjustments can be found in the attached action plan which will be provided as a separate spreadsheet.

ABC Or	ganization	
 Submission Points for all options selected in the submitted survey. 	76.9%	
 Evidence Adjustments based on evidence submitted Regional 	-6.0%	
- Adjustments based on regional policy implementation	-1.7%	
 4. Bonus - Adjustments for bonus question 	1.0%	
Final score	70.2%	